## Pegasus

# ZOO DISPLAY

### www.zoomdisplay.co.uk

#### Artwork requirements

- Please save artwork as CMYK.
- Please set up ALL artwork at 25% final size.
- With artwork set up at 1/4 size, please supply ALL artwork with a minimum of 3mm bleed to all outer edges.
- If fonts are used, please outline ALL fonts, where not possible please supply all fonts used.
- Once artwork is received, we will set up on our template and send you a PDF proof for positioning and spelling purposes, please check carefully
- If colour matching is required then please advise.
- We do not print PANTONE, we can print the CMYK equivalent, if you have a preferred CMYK equivalent then please advise.
- Artwork can be supplied by either email, CD/DVD or uploaded to our website www.zoomdisplay.co.uk, select Artwork then select Upload Artwork and follow instructions.



#### **Quark Xpress**

- Set up CMYK at 1/4 final size
- Collect for Output and supply a Low resolution PDF for visual purposes
- If supplying a High Res PDF do not compress and supply with all bleed and crop marks



#### Illustrator

- Set up CMYK at 1/4 final size
- OUTLINE ALL FONTS
- Turn off all Overprints, supply all Links and flatten Transparency
- If supplying a High Res PDF do not compress and supply with all bleed and crop marks



#### InDesign

- Set up CMYK at 1/4 final size
- OUTLINE ALL FONTS
- Please save and supply a High Res PDF do not compress and supply with all bleed and crop marks



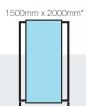
#### Photoshop


- Set up CMYK at 1/4 final size and 320dpi
- Supply a low resolution PDF for visual purposes
- If artwork set up in Photoshop, text/logos will not be vectored and will have some pixelation when printed full size,
- Save out as a JPEG.




#### Adobe Acrobat


• If supplying a PDF as your final artwork, ensure all images are not reduced / compressed, crop marks and bleed are included and visual lines are not included inside the artwork.


















#### **Pegasus Panel Sizes**

- 1500mm (w) x 2000mm\* (h)
- 1900mm (w) x 2000mm\* (h)
- 2000mm (w) x 2000mm\* (h)
- 2000mm (w) x 2410mm\* (h)
- 2410mm (w) x 1900mm\* (h)
- 2410mm (w) x 2400mm\* (h)

\*Please Note:
An additional 7cm bleed top and bottom must be added for an overlap.
(This will not be visible on the finished stand.)

\*Please allow an additional 7cm bleed top and bottom on artwork for an overlap (this will not be visible).



www.zoomdisplay.co.uk

Zoom Display Ltd. Unit 9 Tabrums Farm, Tabrums Lane, Battlesbridge, SS11 7QX Telephone: 01245 325743 Fax: 01245 324615 Email: enquiries@zoomdisplay.co.uk